

#### **Lms21LED** series

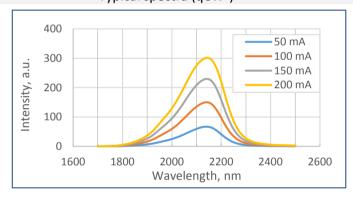
Device parameters	Symbol	Value	Units
Operating/ storage temperature	T <sub>stg</sub>	-60+90*	°C
Soldering temperature (can be applied for not more than 5 secs)	T <sub>sol</sub>	+180	°C



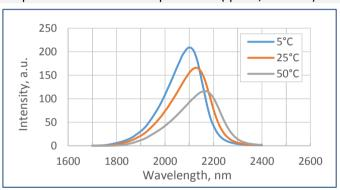
All parameters refer to LEDs in TO18 package with a cavity and operation at ambient temperature 25°C unless otherwise stated.

LED parameters	Conditions	Symbol	Value	Units
Peak emission wavelength <sup>1</sup>	qCW mode $^3$ I = 150 mA	$\lambda_{ m p}$	2.10 - 2.19	μm
FWHM of the emission band <sup>1</sup>	qCW mode $^3$ I = 150 mA	FWHM	150 - 250	nm
Average optical power (minimal / typical) <sup>1</sup>	qCW mode $^3$ I = 200 mA	$P_{qCW}$	min 0.8 / typ 1.2	mW
Peak optical power (minimal / typical) <sup>2</sup>	Pulse mode <sup>4</sup> I = 1 A	$P_{pul}$	min 7.5 / typ 12	mW
Maximum operating current	qCW mode <sup>3</sup>	I <sub>qCW</sub>	250	mA
	Pulse mode <sup>4</sup>	I <sub>pul</sub>	2	Α
Forward voltage <sup>1</sup>	qCW mode $^3$ I = 200 mA	V	0.5 - 2.5	V

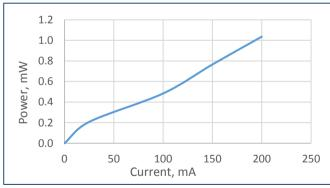
#### Typical spectra (qCW<sup>3</sup>)



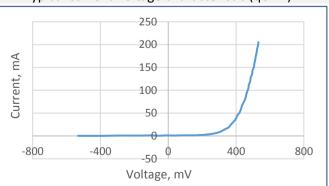
### Spectra at different temperatures (qCW<sup>3</sup>, 150 mA)



#### Typical optical power characteristic (qCW<sup>3</sup>)



#### Typical current-voltage characteristic (qCW<sup>3</sup>)



<sup>&</sup>lt;sup>1</sup> Parameter tested for each device.

<sup>\*</sup>Temperature range may vary for different packaging types.

<sup>&</sup>lt;sup>2</sup> Parameter tested for representative sampling.

<sup>&</sup>lt;sup>3</sup> qCW mode: repetition rate: 0.5 KHz, pulse duration: 1 ms, duty cycle: 50%.

<sup>&</sup>lt;sup>4</sup> Pulse mode: repetition rate: 0.5 KHz, pulse duration: 20 μs, duty cycle: 1%.

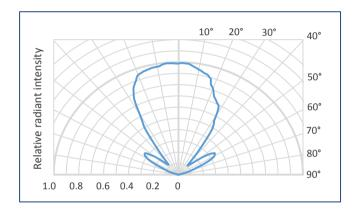


# Near-Infrared (NIR) Light-Emitting Diode

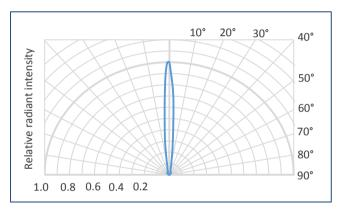
Packages	Model
TO-18 with a cap with a glass window	Lms21LED
TO-18 with a parabolic reflector without a glass window	Lms21LED-R
TO-18 with a parabolic reflector with a glass window	Lms21LED-RW
TO-5 with a built-in thermocooler and thermoresistor, covered by a cap with a glass window	Lms21LED-TEM
TO-5 with a built-in thermocooler and thermoresistor, covered by a parabolic reflector with a glass window	Lms21LED-TEM-R

#### Radiant characteristics (far-field pattern)

TO-18 package with a cap



TO-18 package with a parabolic reflector



#### Related products:

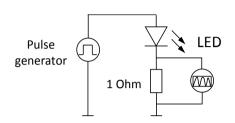
- Photodiodes Lms24PD, Lms25PD series detectors of mid-infrared radiation;
- LED drivers (D-41i, D-51i, minidrivers mD-1c, mD-1p) provide LED power supply in pulse modes.

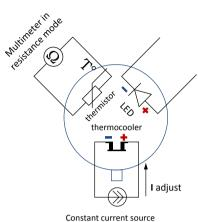


To drive the LED we recommend the following basic circuit connections:

#### **LED** basic circuit connection

# interes in the contract of the



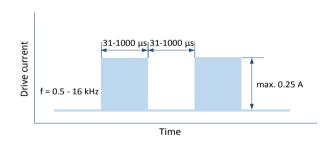


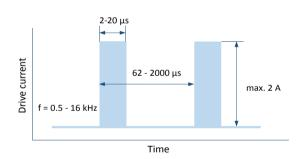
LED with thermoelectric module basic circuit connection

We recommend using **Quasi Continuous Wave (qCW) mode** with a duty cycle 50% or 25% to obtain maximum average optical power and short **Pulse modes** to obtain maximum peak power. Hard CW (continus wave) mode is NOT recommended.

#### Quasi Continuous Wave (qCW) mode

#### Pulse mode



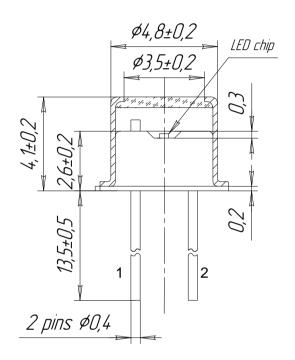


#### **IMPORTANT CAUTIONS:**

- please check your connection circuit before turning on the LED;
- please mind the LED polarity: anode is marked with a RED dot; REVERSE voltage applying is FORBIDDEN;
- please do not connect the LED to the multimeter;
- please control the CURRENT applied to the LED in order NOT to EXCEED the maximum allowable values.

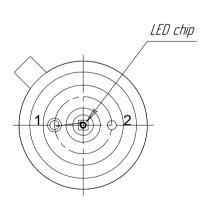


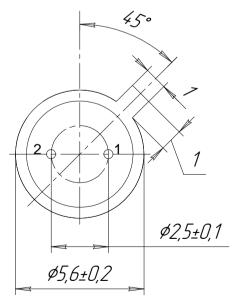
#### Lms21LED



1 – LED cathode 2– LED anode

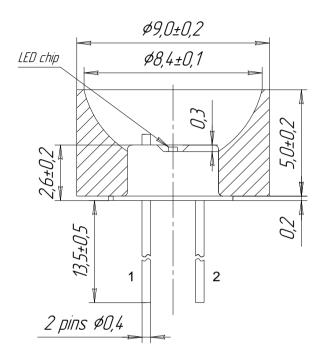
# **TOP VIEW**





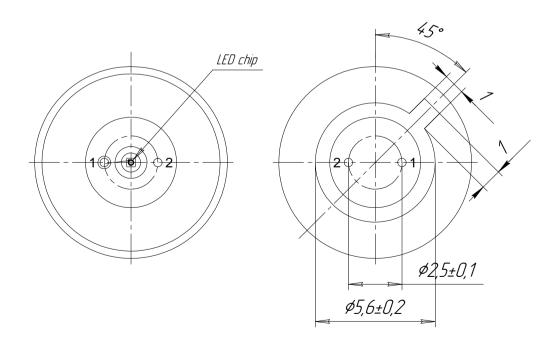


#### Lms21LED-R



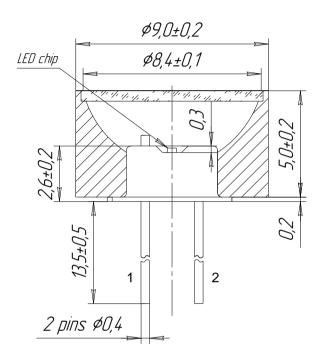
1 – LED cathode 2– LED anode

## **TOP VIEW**



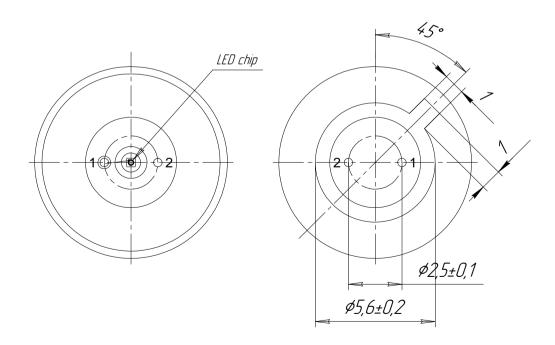


#### Lms21LED-RW



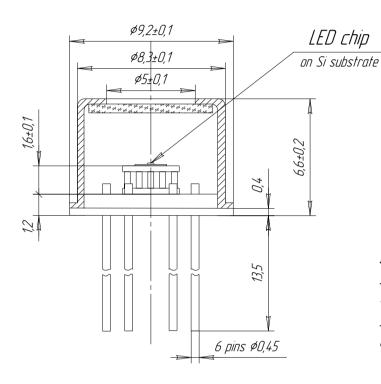
1 – LED cathode 2– LED anode

## **TOP VIEW**





#### Lms21LED-TEM



1 - TEC +

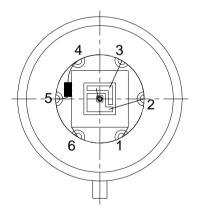
2 – LED anode 3 – LED cathode

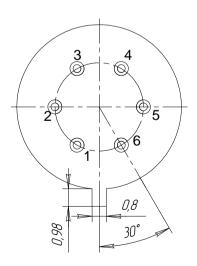
4 - thermistor

5 – thermistor

6 - TEC -

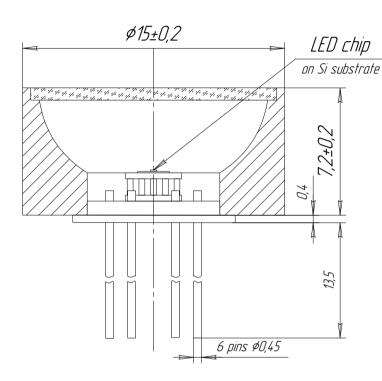
## **TOP VIEW**







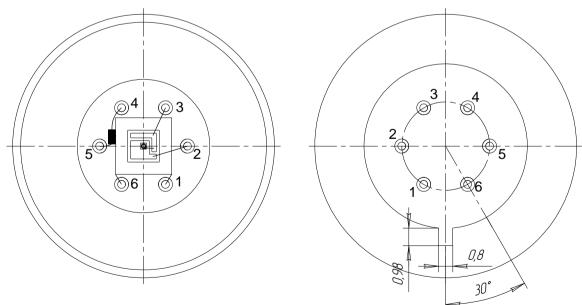
#### Lms21LED-TEM-R



- 1 TEC +
- 2 LED anode 3 LED cathode
- 4 thermistor
- 5 thermistor
- 6 TEC -

# **TOP VIEW**

# **BOTTOM VIEW**



Rev.011216 The design and specification of the product can be changed by LED Microsensor NT LLC. without notice