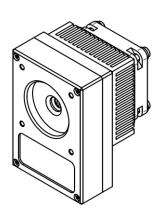


UHSM-10.6 DATASHEET

# Ultra-high-speed IR detection module based on HgCdTe thermoelectrically cooled photovoltaic detector



#### **FEATURES**

- Spectral range: 2.0 to 13.0 μm
- Frequency bandwidth: 300 Hz to 1.25 GHz (typ.)
- · High performance and reliability
- DC monitor
- Single power supply
- Integrated TEC controller and fan
- M4 mounting hole
- Compatible with optical accessories
- · Quantity discounted price
- Fast delivery
- No minimum order quantity required

#### **APPLICATIONS**

- Dual-comb spectroscopy
- Heterodyne detection
- Characterization of pulsed laser sources
- LIDARs
- Object scanners
- Time-resolved fluorescence spectroscopy systems
- Free-space optical communication
- Telemetry

## **INCLUDED ACCESSORIES**

- 2 pcs of SMA-BNC cable
- 1 pc of AC adaptor

#### **DEDICATED ACCESSORIES**

- OTA optical threaded adapter
- DRB-2 base mounting system

### **DETECTION MODULE CONFIGURATION**

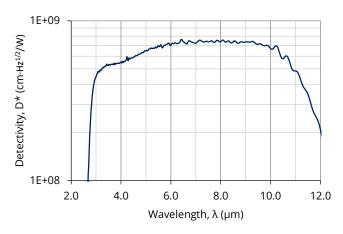
Detection module symbol	UHSM-10.6		
Detector type	photovoltaic		
Active element material	epitaxial HgCdTe heterostructure		
Active area, A	0.05 mm × 0.05 mm		
Optical immersion	no		
Cooling	4TE (T <sub>chip</sub> ≅215K)		
Acceptance angle, Φ	~80 deg.		
Window	wZnSeAR (3 deg. wedged zinc		
WITIGOW	0.05 mm × 0.05 mm  no  4TE (T <sub>chip</sub> ≅215K)  ~80 deg.  wZnSeAR (3 deg. wedged zinc selenide, anti-reflection coating ultra-high-speed, transimpedanc		
Amplifier type	ultra-high-speed, transimpedanc		
Signal output socket	SMA		
DC monitor output socket	SMA		
Power supply socket	DC 2.1/5.5		

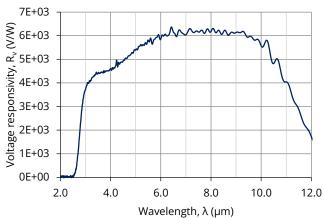


# SPECIFICATION ( $T_{amb}$ = 293 K, $T_{chip}$ = 215 K, $R_{load}$ = 50 $\Omega$ , unless otherwise noted)

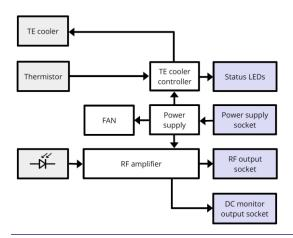
Parameter	Test conditions, remarks		Value		
		Min.	Тур.	Max.	Unit
Active element temperature, T <sub>chip</sub>		-	215	-	K
Cut-on wavelength, λ <sub>cut-on</sub> (10%)	At 10% of peak responsivity	-	3.0	-	μm
Peak wavelength, λ <sub>peak</sub>		-	8.0±1.0	-	μm
Specific wavelength, λ <sub>spec</sub>		-	10.6	-	μm
Cut-off wavelength, λ <sub>cut-off</sub> (10%)	At 10% of peak responsivity	12.0	12.0	-	μm
Detectivity, D*	At $\lambda = \lambda_{peak}$ , $f = 100 \text{ MHz}$	-	7.6×10 <sup>8</sup>	-	cm·Hz <sup>1/2</sup> /W
	At $\lambda = \lambda_{\text{spec}}$ , $f = 100 \text{ MHz}$	3.0×10 <sup>8</sup>	6.0×10 <sup>8</sup>	-	
Output noise voltage density, v <sub>n</sub>	At f = 100 MHz	-	-	70	nV/Hz <sup>1/2</sup>
Voltage responsivity, R <sub>v</sub>	At $\lambda = \lambda_{peak}$	-	6.4×10 <sup>3</sup>	-	V/W
	At $\lambda = \lambda_{\text{spec}}$	2.5×10 <sup>3</sup>	5.0×10 <sup>3</sup>	-	
Voltage responsibility D	At $\lambda = \lambda_{peak}$ , DC monitor	1.3×10 <sup>3</sup>	-	-	V/W
Voltage responsivity, R <sub>v</sub>	At $\lambda = \lambda_{\text{spec}}$ , DC monitor	1.0×10 <sup>3</sup>	-	-	
1/f corner frequency,fc		-	-	10	MHz
Low cut-off frequency, flo		-	300	-	Hz
High cut-off frequency, fhi		0.9	1.25	-	GHz
Low cut-off frequency, f <sub>lo</sub>	DC monitor	-	0	-	Hz
High cut-off frequency, f <sub>hi</sub>	DC monitor	-	260	-	Hz
Output impedance, R <sub>out</sub>		-	50	-	Ω
Output voltage swing, V <sub>out</sub>		-	-	±1	V
Output voltage offset, V <sub>off</sub>		-	-	±20	mV
Power supply voltage, V <sub>sup</sub>		-	9	-	V
Power supply current consumption, I <sub>sup</sub>		-	-	1.2	Α
Weight		-	235	-	g

# SPECTRAL RESPONSE (Typ., T<sub>amb</sub> = 293 K, T<sub>chip</sub> = 215 K)



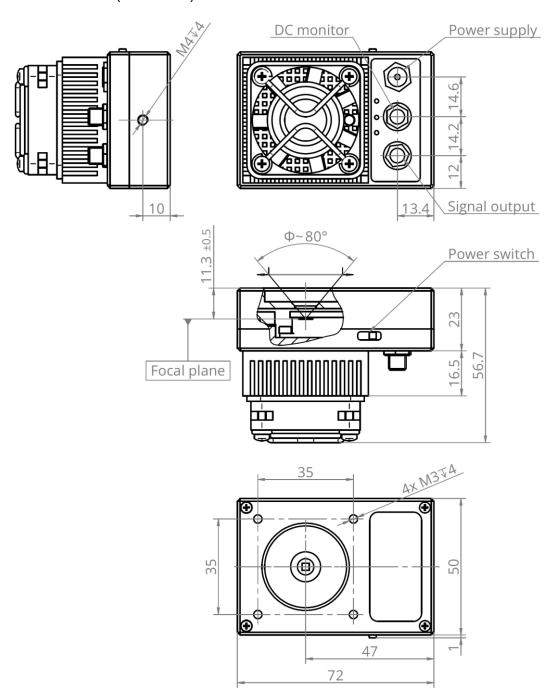


## SCHEMATIC DIAGRAM





# MECHANICAL LAYOUT (Unit: mm)



## **ABSOLUTE MAXIMUM RATINGS**

Parameter	Test conditions, remarks	Value	Unit
Ambient operating temperature, T <sub>amb</sub>		10 to 30	°C
Storage temperature, T <sub>stg</sub>		-20 to 50	°C
Humidity	No dew condensation	10 to 90	%
Maximum incident ontical nower density $\vdash$	Continuous wave (CW) or single pulses >1 µs duration	100	W/cm <sup>2</sup>
	Single pulses <1 µs duration	1	MW/cm <sup>2</sup>

Stresses beyond those listed under absolute maximum ratings may cause permanent damage to the device. Constant or repeated exposure to absolute maximum rating conditions may affect the quality and reliability of the device.

 $\label{thm:prop:special} \mbox{VIGO Photonics S.A. reserves the right to change these specifications at any time without notification.}$